





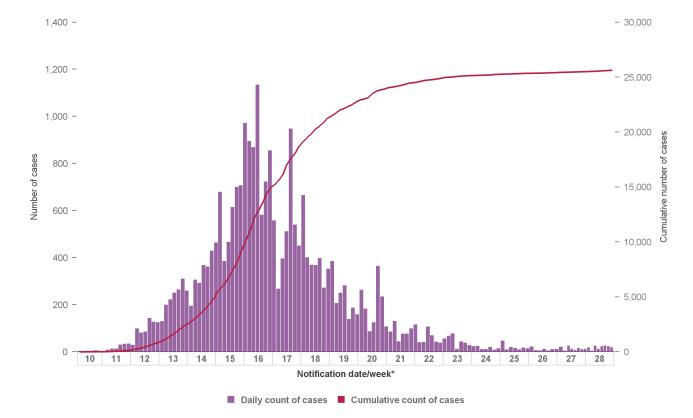
# Epidemiology of COVID-19 in Ireland

Report prepared by HPSC on 13/07/2020 for National Public Health Emergency Team

Summary characteristics of confirmed COVID-19 cases notified in Ireland up to midnight 11/07/2020

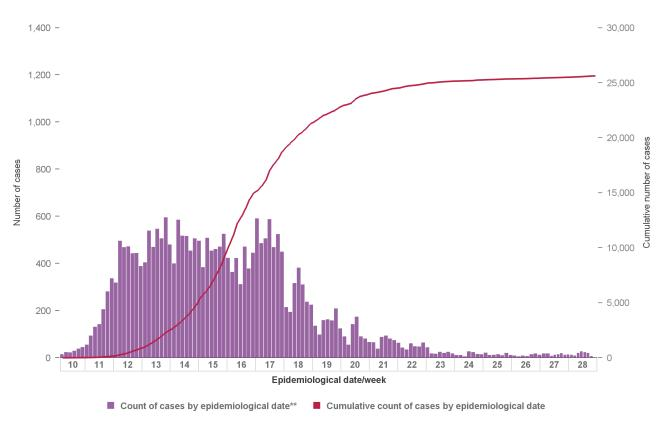
	Number	Percent
Total number of confirmed cases	25,627	
National cumulative incidence of confirmed cases per 100,000 population	538.17	
Total number of cases hospitalised	3,330	12.99
Total number of cases admitted to ICU	436	1.7
Total number of deaths among confirmed cases	1,487	5.8
Case fatality ratio (CFR, %)	5.8	
National cumulative incidence of confirmed deaths per 100,000 population	31.23	
Total number of outbreaks/clusters	1,935	
Total number of cases associated with clusters	13,170	51.39
Total number of imported cases	423	1.65
Number of cases in healthcare workers	8,284	32.33
Males	10,954	42.74
Females	14,643	57.14
M:F ratio	0.75	
Median age (years)	48	
Mean age (years)	50	
Age range (years)	0 - 106	

Note: Data were extracted from Computerised Infectious Disease Reporting (CIDR) system at 09:20 on 13/07/2020 and are provisional and subject to ongoing review, validation and update. As a result, figures in this report may differ from previously published figures.



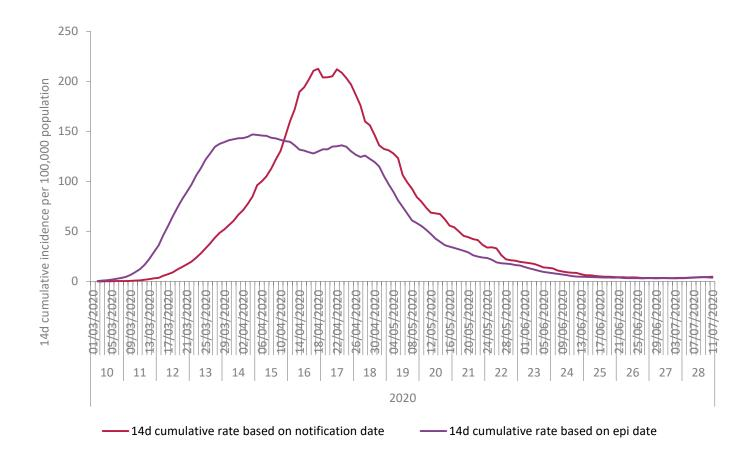
## Figure 1a: Number\* and cumulative number of confirmed COVID-19 cases notified in Ireland by notification date\* to midnight 11/07/2020

\*Between 05/04/2020 - 19/04/2020, the daily number of COVID-19 events notified in Ireland is inflated due to batch reporting of cases with specimen dates between from 19/03/2020 - 01/04/2020 in addition to real-time reporting of cases with contemporaneous specimen dates



## Figure 1b: Number and cumulative number of confirmed COVID-19 cases notified in Ireland by epidemiological date\*\* to midnight 11/07/2020

\*\*Epidemiological date is derived from epidemiological date, which is the earliest of onset date, date of diagnosis, laboratory specimen collection date, laboratory received date, laboratory reported date, event creation/notification date.



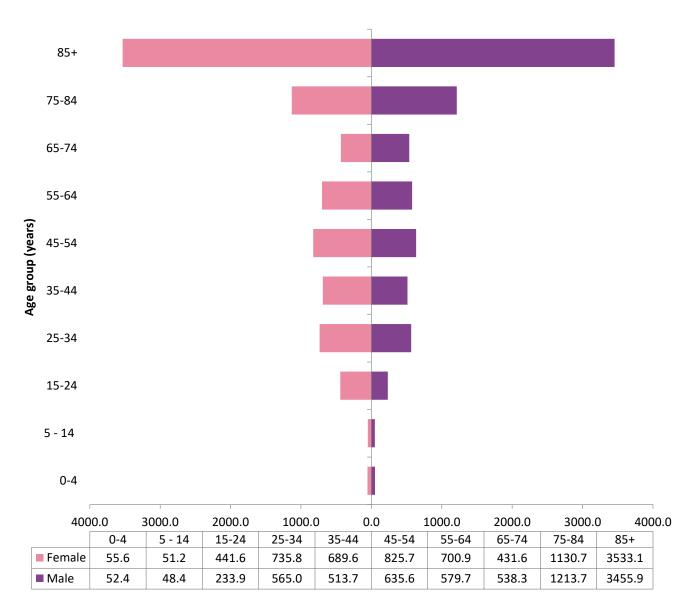
# Figure 2: Cumulative 14 day incidence rate of confirmed COVID-19 cases per 100,000 population notified in Ireland by notification\* and epidemiological date\*\* to midnight 11/07/2020

\* Between 05/04/2020 – 19/04/2020, the daily number of COVID-19 events notified in Ireland is inflated due to batch reporting of cases with specimen dates between from 19/03/2020 – 01/04/2020 in addition to real-time reporting of cases with contemporaneous specimen dates

\*\*Epidemiological date is derived from epidemiological date, which is the earliest of onset date, date of diagnosis, laboratory specimen collection date, laboratory received date, laboratory reported date, event creation/notification date.

Table 1: Characteristics of confirmed COVID-19 cases notified in Ireland up to midnight on 11/07/2020
Table 1. Characteristics of commete COVID-19 cases notified in relatid up to mutight on 11/0//2020

		•	-
Characteristic		Number of cases	Percent
Total number of confirmed cases		25,627	100
Sex	Male:Female ratio	0.75	
	Male	10,954	42.74
	Female	14,643	57.14
	Unknown	30	0.12
Age	Median age (years)	48	
	Mean age (years)	50	
	Age range (years)	0 - 106	
	0-4 yrs	179	0.7
	5-14 yrs	336	1.31
	15-24 yrs	1,940	7.57
	25-34 yrs	4,316	16.84
	35-44 yrs	4,512	17.61
	45-54 yrs	4,586	17.9
	55-64 yrs	3,261	12.72
	65-74 yrs	1,809	7.06
	75-84 yrs	2,296	8.96
	85+ yrs	2,370	9.25
	Unknown	22	0.09



#### Cumulative age- and sex-specific rate per 100,000 population

Female Male

Figure 3: Cumulative age- and sex-specific incidence rates of confirmed cases of COVID-19 per 100,000 population notified in Ireland to midnight 11/07/2020 (excluding 22 cases for whom age is unknown and 30 cases for whom sex is unknown and 1 case for whom both is unknown)

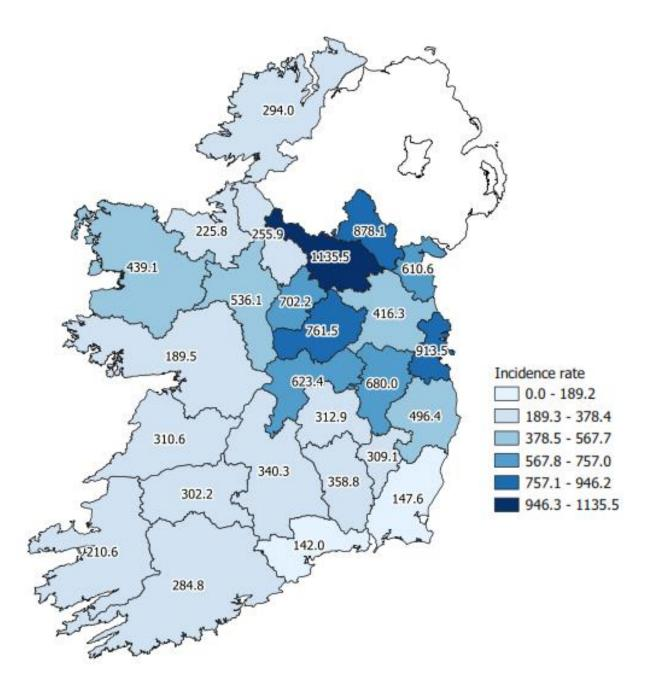


Figure 4: Cumulative incidence rates of confirmed cases of COVID-19 per 100,000 population notified in Ireland to midnight 11/07/2020

Please do not directly compare county shades to previous maps. The numbers of cases by county are increasing and as such the categories listed will broaden which may result in changes to the map shading.

### Table 2: Number of confirmed COVID-19 cases by county notified to midnight 11/07/2020

County Name	Number of cases	Percent
Carlow	176	0.69
Cavan	865	3.38
Clare	369	1.44
Cork	1,546	6.03
Donegal	468	1.83
Dublin	12,308	48.03
Galway	489	1.91
Kerry	311	1.21
Kildare	1,513	5.9
Kilkenny	356	1.39
Laois	265	1.03
Leitrim	82	0.32
Limerick	589	2.3
Longford	287	1.12
Louth	787	3.07
Мауо	573	2.24
Meath	812	3.17
Monaghan	539	2.1
Offaly	486	1.9
Roscommon	346	1.35
Sligo	148	0.58
Tipperary	543	2.12
Waterford	165	0.64
Westmeath	676	2.64
Wexford	221	0.86
Wicklow	707	2.76
Total	25,627	100

Table 3: Number of confirmed COVID-19 cases by WHO transmission classification notified to midnight 11/07/2020

Transmission classification*	Count of Events	%
Community transmission, incl. possible community transmission	8,364	32.64%
Local transmission, incl. possible local transmission	16,645	64.95%
Travel abroad, incl. possible travel abroad	609	2.38%
Unknown	9	0.04%
Total	25,627	100.00%

\*See technical note 3 for definition of WHO transmission classification

Cases which were notified more than 2 weeks ago and have not yet been reported as imported or linked to an outbreak are classified as possible community transmission.

Table 4: Cumulative number of confirmed cases of COVID-19 notified in Ireland by age group and hospital, ICU and vital status as of midnight 11/07/2020

Age Group (years)	Number of cases (n)	Cases hospitalised (n)	Cases hospitalised (%)	Cases admitted to ICU (n)	Cases admitted to ICU (%)
0-4 yrs	179	23	0.69	0	0
5-14 yrs	336	17	0.51	2	0.46
15-24 yrs	1940	74	2.22	5	1.15
25-34 yrs	4316	197	5.92	15	3.44
35-44 yrs	4512	273	8.2	36	8.26
45-54 yrs	4586	447	13.42	91	20.87
55-64 yrs	3261	495	14.86	126	28.9
65-74 yrs	1809	583	17.51	109	25
75-84 yrs	2296	743	22.31	46	10.55
85+ yrs	2370	476	14.29	6	1.38
Unknown	22	2	0.06	0	0
Total	25,627	3,330	100	436	100

## Table 5: Number and proportion of confirmed cases of COVID-19 notified in Ireland by age-group, hospitalisation and ICU admission 11/07/2020

	0-4 yrs	5-14 yrs	15-24 yrs	25-34 yrs	35-44 yrs	45-54 yrs	55-64 yrs	65-74 yrs	75-84 yrs	85+ yrs	Unknow n
Number of cases (n)	179	336	1,940	4,316	4,512	4,586	3,261	1,809	2,296	2,370	22
Cases hospitalised (n)	23	17	74	197	273	447	495	583	743	476	2
Cases hospitalised (%)	12.85	5.06	3.81	4.56	6.05	9.75	15.18	32.23	32.36	20.08	9.09
Cases admitted to ICU (n)	0	2	5	15	36	91	126	109	46	6	0
Cases admitted to ICU (%)	0	0.6	0.26	0.35	0.8	1.98	3.86	6.03	2	0.25	0
Deaths (n)	0	0	1	5	12	22	65	221	511	650	0
Case fatality ratio (%)	0	0	0.05	0.12	0.27	0.48	1.99	12.22	22.26	27.43	0

### **Outbreaks of COVID-19**

Table 6: Number of clusters/outbreaks COVID-19 by location and HSE area notified to midnight 11/07/2020

Outbreak Location	E	М	MW	NE	NW	S	SE	w	HPSC	Total
Private house	829	6	53	118	41	109	36	27		1,219
Nursing home	125	10	16	40	5	11	17	37		261
Residential institution	100	9	7	17	4	21	10	4		172
Hospital	61	3	3	14	2	10	4	6		103
Other*	12	8	26	6	7	21	8	9	1	98
Workplace	7	5	5	14	1	9	3	4		48
Comm. Hosp/Long-stay unit	4	4	2		4	6	5	5		30
Unknown	2				1	1				4
Total	1,140	45	112	209	65	188	83	92	1	1,935

\*Other outbreak location includes community, extended family, hotel, public house, retail outlet, travel related and all other locations.

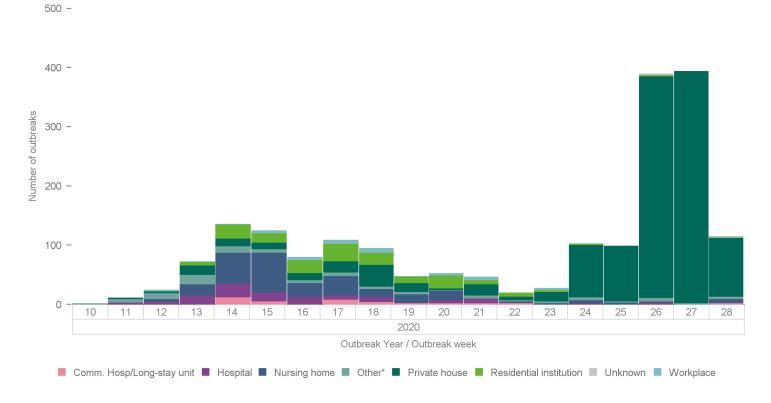


Figure 5: Trend in number of COVID-19 clusters by location and week notified to midnight 11/07/2020

\*Other outbreak location includes community, extended family, hotel, public house, retail outlet, travel related and all other locations.

Note: 1095 COVID-19 outbreaks were reported on CIDR between week 24 and week 28 2020 (June 7th to July 11th). Of these, 1058 were family outbreaks. Most of these family outbreaks occurred earlier and were reported between weeks 24 and 28 as a result of data validation: 1 occurred in February, 536 in March, 400 in April, 96 in May and 25 in June.

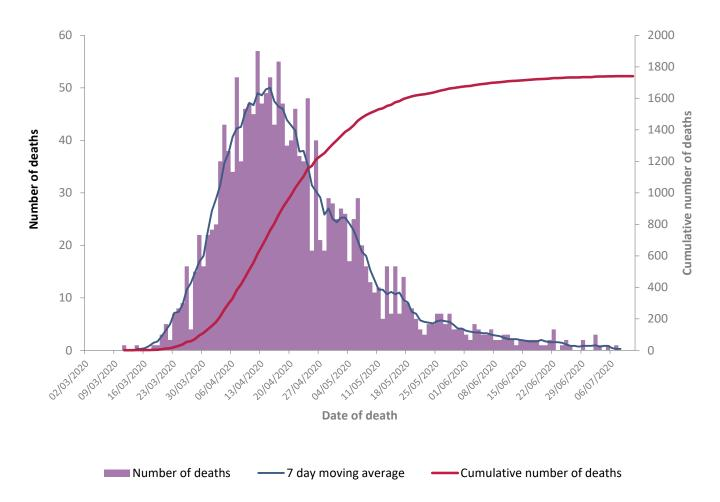
### Deaths among COVID-19 cases

Table 7: Summary of deaths in all COVID-19 cases notified in Ireland up to midnight 11/07/2020

	Number	Percent
Total number of deaths	1,746	
Confirmed	1,487	85.17
Probable	100	5.73
Possible	159	9.11
Total number of cases hospitalised	741	42.44
Cases admitted to ICU	91	5.21
Cases not admitted to ICU	650	37.23
Total number of imported cases	5	0.29
Number of cases in healthcare workers	7	0.4
Number with underlying clinical conditions	1,643	94.1
Total number of male cases	860	49.26
M:F ratio	0.97	
Median age (years)	84	
Mean age (years)	82	
Age range (years)	17 - 105	

# Table 8: Number of deaths in all COVID-19 cases by sex and age group notified in Ireland up to midnight 11/07/2020

Age group (years)	Female	Male	Total	Percent
15-24 yrs	<5	<5	1	0.06
25-34 yrs	<5	<5	5	0.29
35-44 yrs	6	7	13	0.74
45-54 yrs	9	15	24	1.37
55-64 yrs	25	45	70	4.01
65-74 yrs	90	156	246	14.09
75-84 yrs	274	323	597	34.19
85+ yrs	477	311	788	45.13
Unknown	<5	<5	2	0.11
Total	886	860	1,746	100
Percent	50.74	49.26		



# Figure 6: Daily and 7 day moving average number of deaths among COVID-19 cases notified in Ireland by date of death and cumulative total to midnight 11/07/2020

\* Date of death is not yet available for five cases

Please note: a lag in time between reporting of deaths and data extraction is expected and as such most recent dates will not yet reflect all deaths on that date

### Acknowledgements

Sincere thanks are extended to all those who are participating in the collection of data and reporting of data used in this report. This includes staff in ICU units, notifying clinicians, laboratory staff, public health doctors, nurses, surveillance scientists, microbiologists and administrative staff.

Report prepared by COVID-19 Epidemiology Team, HPSC

### **Technical Notes**

### 1. Data Source

Data are based on statutory notifications and were extracted from Computerised Infectious Disease Reporting (CIDR) system at 09:20 on 13/07/2020. Data are provisional and subject to ongoing review, validation and update. As a result, figures in this report may differ from previously published figures.

### 2. Epidemiological date

Epidemiological date is derived from epidemiological date, which is the earliest of onset date, date of diagnosis, laboratory specimen collection date, laboratory received date, laboratory reported date, event creation/notification date.

### 3. Population data

Population data were taken from Census 2016. Data were aggregated into the following age groups for the analysis: 0-4 years, 5-14 years, 15-24 years, 25-34 years, 35-44 years, 45-54 years, 55-64 years, 65-74 years, 75-84 years and  $\geq$  85 years.

### 3. Transmission classification

Transmission classification is based on country of infection as well as enhanced exposure data (international travel; close contact of a case) recorded in CIDR. Transmission is classified as 'unknown' due to incomplete data on CIDR.

WHO definition of transmission classification is specified below:

- Community transmission is evidenced by the inability to relate confirmed cases through chains of transmission for a large number of cases, or by increasing positive tests through routine screening of sentinel samples.

- Local transmission indicates locations where the source of infection is within the reporting location.

- Imported cases only indicates locations where all cases have been acquired outside the location of reporting.

#### 4. HSE areas

The counties covered by each HSE area are as follows:

HSE East (E): Dublin, Kildare & Wicklow;

HSE Midlands (M): Laois, Longford, Offaly & Westmeath;

HSE Midwest (MW): Clare, Limerick & N. Tipperary;

HSE Northeast (NE): Cavan, Louth, Meath & Monaghan;

HSE Northwest (NW): Donegal, Leitrim & Sligo;

HSE South (S): Kerry & Cork;

HSE Southeast (SE): Carlow, Kilkenny, S. Tipperary, Waterford & Wexford;

HSE West (W): Galway, Mayo & Roscommon.

### 5. Outbreak location

Where an outbreak location is reported as a residential facility (RF) this includes nursing homes, community hospitals, long-stay units and residential institutions including mental health facilities, prisons and direct provision centres.

Other outbreak location includes community, extended family, hotel, public house, retail outlet, travel related and all other locations.